MOTORSPORT MAP SENSOR 4 BAR MAP-500

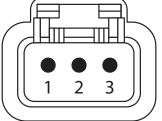
SPECIFICATIONS

RACEWORKS

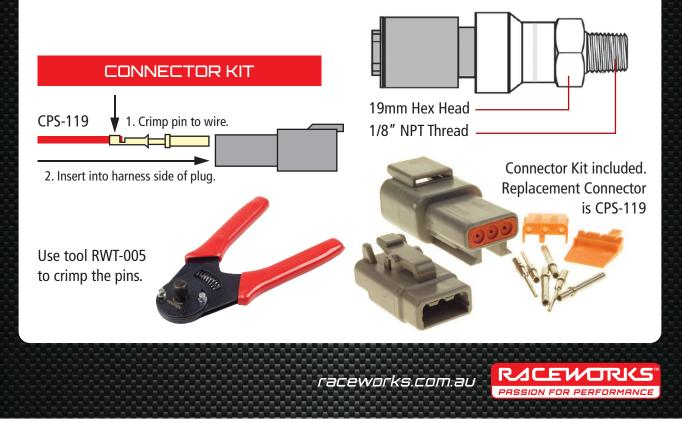
PASSION FOR PERFORMANCE

- Premium Compact Sensor with Stainless Steel Body
- 0-5 Volt, 1/8" NPT, Inc Plug & Pins





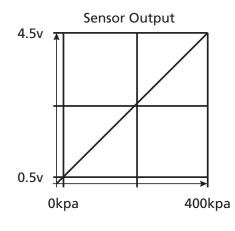
Looking into the back of the connector or sensor



Raceworks recommended these sensors are not be mounted directly into the fuel rail or engine block; rather are remotely mounted and connected via a flexible hose. If required, use Pressure Sensor Extension Hose RWM-005.

CALIBRATION

0kpa Absolute = 0.5v400kpa Absolute = 4.5v



WIRING DETAILS	
PIN	Description
1	Sensor Ground
2	Signal
3	+5V